# **300 Series**





Appreciate All the Comforts of Your Home with a Premium Vinyl Sliding Patio Door

### **300 Series Sliding Patio Door Features**



### **STANDARD FEATURES:**

- Multi-point locking hardware
- Welded sash
- Welded frame
- Knock down frame available
- Internal weep system
- Plated steel adjustable tandem rollers, lock and striker
- Keyed lock cylinder
- Field Reversible
- XO, OX configurations
- Three lights accomplished
  with mull applied flanker
- 12 gauge steel reinforcing
- Accommodates 1" glazing
- Dual seal weatherstripping
- Exterior glazed
- Integral screen track
- Vinyl threshold cover
- Flexible PVC bumpers
- AAMA approved PVC lineal certification
- Sliding screen standard

### **OPTIONAL FEATURES:**

- Brass, Satin Nickle hardware
- Various glass aesthetics
- Blinds between Glass (5, 6 and 9')




Vinyl threshold cover



Stainless steel roller



Security kick lock



**Optional SDL Grids.** 

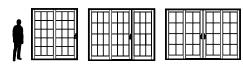




Sculpted Grids

### True 3 and 4 Panel Doors:

- Standard widths are 5', 6', 8', 9' ( 3 panel ) 12' ( 3 and 4 panel )
- Standard height is 79.5"





### **300 Series Sliding Patio Door Finish Options**

### **HARDWARE STYLE & FINISH OPTIONS:**

The elegant hardware style of the 2200 Patio Door Collection handles are available in 4 optional finishes and standard white to enhance any style architecture.





Satin Nickel Finish



Finish

**Standard Hardware Design** 



**Bright Brass Finish** 



**Tan Finish** 

Tan

Standard

**Bright Brass** 

Optional

**Oil Rubbed** 

**Bronze Optional** 

**Standard and Optional** 

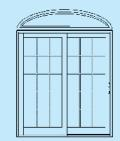
**Hardware Finishes** 

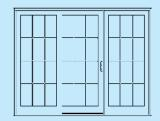
**Crème White** 

Standard

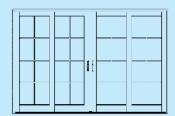
Satin Nickel

**Optional** 









**Standard Solid Vinyl Colors** 

**Tan Finish** 


Standard

**Crème White** 

**Crème White** 

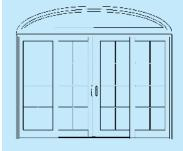
### **Optional Interior/Exterior Laminates**

- Bronze/Black Exterior available on Crème White Interior (only)
- Oak/Cherry Interior available on Crème White or Tan Exterior (only)



**Crème White Finish** 

Standard



Printed color will vary slightly from actual color. Always refer to actual color samples before making color selections.

### 300 Series Sliding Patio Door

## Duralite<sup>™</sup>



### Duralite<sup>™</sup> Spacer System

To ensure your home will be comfortable during the intense heat of summer and the frigid winds of winter upgrade your new windows and doors to our high performance glass package with Duralite<sup>™</sup>.

- Lowest conductivity warm edge spacer
- Improved condensation resistance
- Superior argon gas retention
- Unique patented design
- Exceeds ENERGY STAR requirements

#### Value

The 300 Series Patio Door represents state of the art design in window systems, among the most advanced in the industry. We offer styles and options to fit any architectural requirements – both contemporary and classic. We build to a quality level achieved from years of experience and back it with our Lifetime LimitedWarranty.





#### Slocomb Windows & Doors, Inc. 767 Sans Souci Parkway • Hanover TWP, PA 18706 • Phone: 570-825-3675 For a complete list of product lines, details, and options, visit our website - www.slocombwindows.com

### Glass Packages

Insulating glass maintains comfort, saves energy, and reduces outside noise. The 300 Series Patio Door insulating glass is made with the following high quality elements.

- Standard Double Strength Glass
- Standard Tempered Safety Glass
- Optional Low E Glass with Argon gas

### Comfort

Choosing windows for your home requires consideration of the light and ventilation desired; both the interior and exterior appearance; the ease with which you can maintain, clean and use everyday; plus their energy performance and sound protection. The 300 Series Patio Door can satisfy all of these requirements but, most of all our windows are designed and built to enhance the comfort and value that you associate with your home.

